

PLCC SOCKETS PLASTIC LEADED CHIP CARRIER SOCKET SURFACE MOUNT PLCC SERIES

INTRODUCTION:

Adam Tech SMT PLCC Series Sockets are low profile, thin wall sockets designed to hold plastic leaded chips which are converted to PCB format on a .050" centerline grid. They conform to all applicable EIA and JEDEC standards. Adam Tech's superior precision stamped contact provides consistent, high retention contacts for all size chips. Their open frame design allows easy solder joint inspection. They are manufactured with Hi-Temp PPS to accommodate SMT soldering processes. Chip exchanges or replacements are easily made with Adam Tech's chip remover part no. PLCC-EXT.

FEATURES:

Full range of sizes from 20P ~ 100P Consistent, uniform high retention contacts Compatible with wide range of chip sizes No solder wicking design Hi Temp PPS insulator Open frame design for viewable solder joints

MATING PLASTIC LEADED CHIPS:

All EIA / JEDEC compliant PLCC

SPECIFICATIONS:

Material:

Insulator: PPS, Glass reinforced, rated UL94V-0 Insulator Color: Brown Contacts: Phosphor Bronze

Contact Plating:

Tin over copper underplate overall

Electrical:

Operating voltage: 250V AC max. Current rating: 1 Amp max. Contact resistance: 30 m Ω max. initial Insulation resistance: 1000 M Ω min. Dielectric withstanding voltage: 500V AC for 1 minute

Mechanical:

Insertion force: 6.35 oz max. Withdrawal force: 1.0 oz min

Temperature Rating:

Operating temperature: -55°C to +105°C

PACKAGING: Anti-ESD plastic tubes

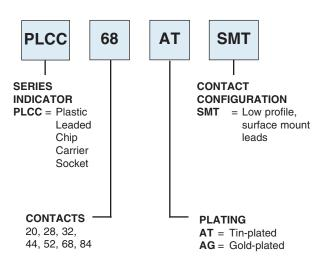
APPROVALS AND CERTIFICATIONS:

UL Recognized File No. E224053 CSA Certified File No. LR1578596





ORDERING INFORMATION

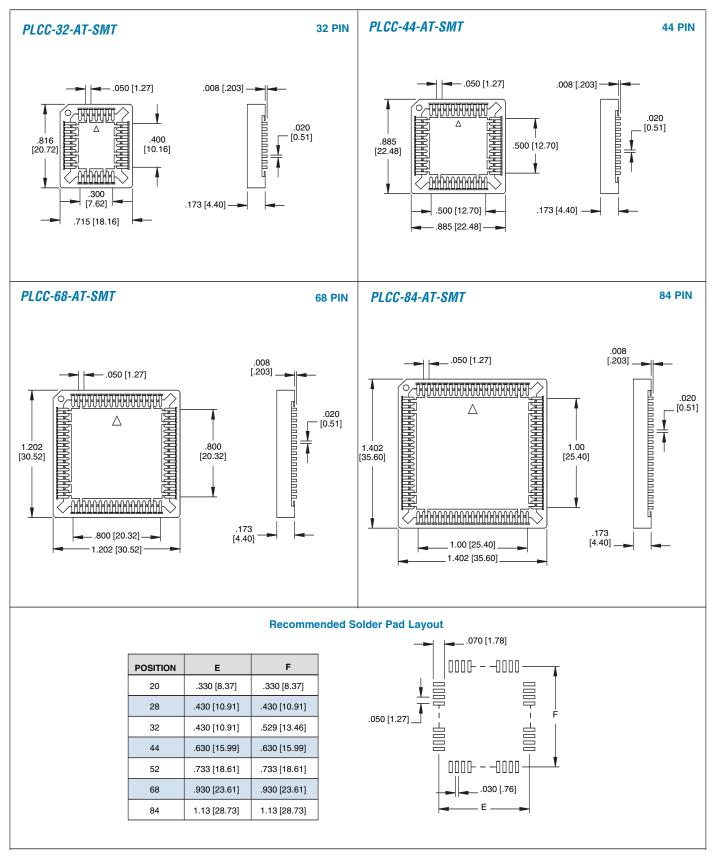




OPTIONS: Add designator(s) to end of part number P = With polarizing pegs TR = Tape and reel packaging RC = RoHS compliant lead-free product with Hi-Temp insulator

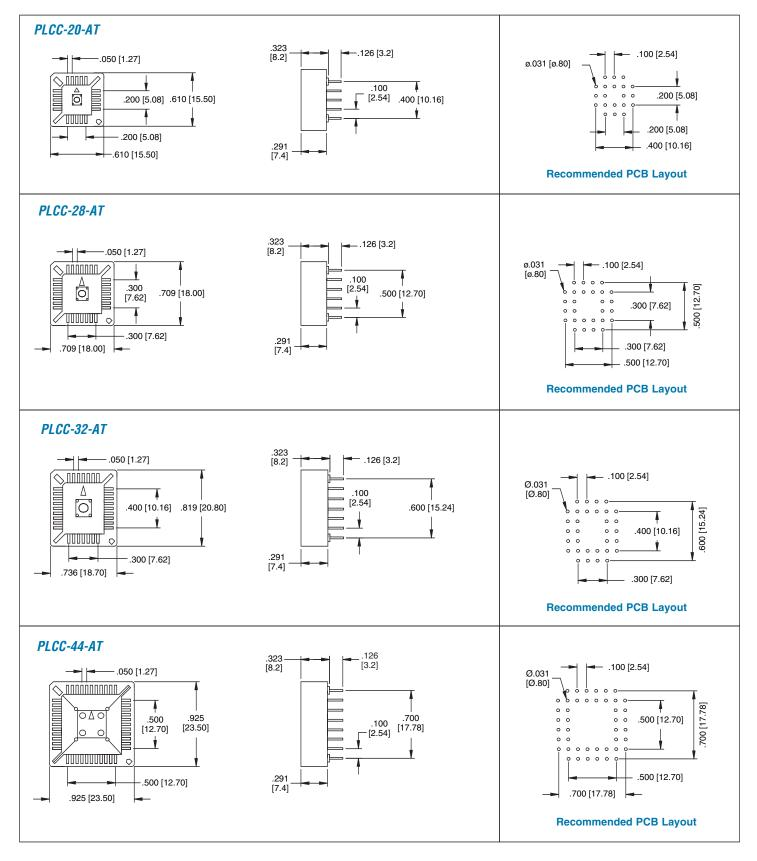


PLCC SOCKETS PLASTIC LEADED CHIP CARRIER SOCKET SURFACE MOUNT PLCC SERIES





PLCC SOCKETS PLASTIC LEADED CHIP CARRIER SOCKET THROUGH HOLE PLCC SERIES





PLCC SOCKETS PLASTIC LEADED CHIP CARRIER SOCKET THROUGH HOLE PLCC SERIES

INTRODUCTION:

Adam Tech PLCC Series Sockets are designed to convert plastic leaded chips to a thru-hole PCB format on a .100" centerline grid. They conform to all applicable EIA and JEDEC standards. Adam Tech's superior precision stamped contact design provides consistent, high retention contacts for all size chips. Chip exchanges or replacements are easily made with Adam Tech's chip remover part no. PLCC-EXT.

FEATURES:

Full range of sizes from 20P ~ 100P Consistent, uniform high retention contacts Compatible with wide range of chip sizes No solder wicking design Hi Temp PPS insulator version available

MATING PLASTIC LEADED CHIPS:

All EIA / JEDEC plastic leaded chips

SPECIFICATIONS:

Material:

Insulator: PBT (PPS optional), Glass reinforced, rated UL94V-0 Insulator Color: Black (Brown for PPS) Contacts: Phosphor Bronze

Contact Plating:

Tin over copper underplate overall

Electrical:

Operating voltage: 250V AC max. Current rating: 1 Amp max. Contact resistance: 30 m Ω max. initial Insulation resistance: 1000 M Ω min. Dielectric withstanding voltage: 500V AC for 1 minute

Mechanical:

Insertion force: 6.35 oz max. Withdrawal force: 1.0 oz min

Temperature Rating: Operating temperature: -55°C to +105°C

PACKAGING:

Anti-ESD plastic tubes

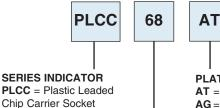
APPROVALS AND CERTIFICATIONS: UL Recognized File No. E224053

CSA Certified File No. LR1578596





ORDERING INFORMATION



PLATING AT = Tin-plated AG = Gold-plated

CONTACTS 20, 28, 32, 44, 52, 68, 84, 100



OPTIONS:

Add designator(s) to end of part number

- HT = Hi-Temp Polyphenylene Sulfide (PPS) Insulator Material
- **RC** = RoHS compliant lead-free product with Hi-Temp insulator



PLCC SOCKETS PLASTIC LEADED CHIP CARRIER SOCKET THROUGH HOLE PLCC SERIES

